# Deep Learning

A course about theory & practice



## **Predictions**

Marco Piastra

Deep Learning 2023-2024 Predictions [1]

## Feed-Forward Neural Network

Target function:  $y = f^*(\boldsymbol{x}), \quad \boldsymbol{x} \in \mathbb{R}^d$ 

Dataset

$$D := \{(\boldsymbol{x}^{(i)}, y^{(i)})\}_{i=1}^{N}$$

Representation

$$\tilde{y} = \boldsymbol{w} \cdot g(\boldsymbol{W}\boldsymbol{x} + \boldsymbol{b}) + b, \quad \boldsymbol{W} \in \mathbb{R}^{h \times d}, \ \boldsymbol{w}, \boldsymbol{b} \in \mathbb{R}^h, b \in \mathbb{R}^h$$

**Evaluation** (Mean Squared Error)

$$L(D) := \frac{1}{N} \sum_{i=1}^{N} (\tilde{y}(\boldsymbol{x}^{(i)}) - y^{(i)})^2$$

**Optimization** (Gradient descent and its variants)

$$\Delta \mathbf{W} = -\eta \frac{1}{N} \sum_{D} \frac{\partial}{\partial \mathbf{W}} L(\tilde{y}^{(i)}, y^{(i)}) \qquad \Delta \mathbf{b} = -\eta \frac{1}{N} \sum_{D} \frac{\partial}{\partial \mathbf{b}} L(\tilde{y}^{(i)}, y^{(i)})$$
$$\Delta \mathbf{w} = -\eta \frac{1}{N} \sum_{D} \frac{\partial}{\partial \mathbf{w}} L(\tilde{y}^{(i)}, y^{(i)}) \qquad \Delta b = -\eta \frac{1}{N} \sum_{D} \frac{\partial}{\partial b} L(\tilde{y}^{(i)}, y^{(i)})$$

Deep Learning 2023-2024 Predictions [2]

## Predictions?

#### **Optimization:**

The aim is finding the parameters that make the representation best approximating the target function over the dataset

### **Fundamental question:**

How good is the approximator with data items that are <u>not</u> in the dataset?

Deep Learning 2023-2024 Predictions [3]

## Independent, Identically Distributed (iid)

#### Dataset

$$D = \left\{ (oldsymbol{x}^{(i)}, y^{(i)}) \right\}_{i=1}^{N}$$
this what we use for optimization (a.k.a. learning)

#### Identically distributed

$$p^*(\boldsymbol{x}^{(i)}) = p^*(\boldsymbol{x}^{(j)}), \quad \forall i, j$$

where  $p^*$  is the (unknown) true probability that generated the sample

#### <u>Independent</u>

$$p^* \left( \{ \boldsymbol{x}^{(i)} \}_{i=1}^N \right) = \prod_{i=1}^N p^*(\boldsymbol{x}^{(i)})$$

Deep Learning 2023-2024 Predictions [4]

# What we might look for

**Evaluation** (Mean Squared Error)

$$L(D) = \frac{1}{N} \sum_{i=1}^{N} \left( \tilde{y}(\boldsymbol{x}^{(i)}) - y^{(i)} \right)^2$$
 this what we use for optimization (a.k.a. learning)

Expected error (over a population of interest)

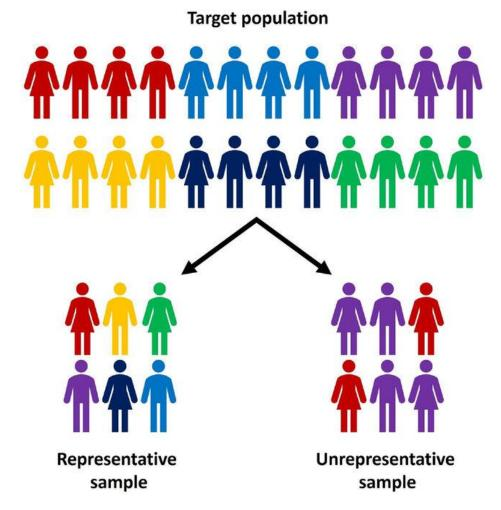
$$L_{p^*} := \mathbb{E}_{p^*} \left[ \left( ilde{y}(m{x}^{(i)}) - y^{(i)} 
ight)^2 
ight]$$
 this what we might want to minimize

where  $p^*$  is the (unknown) true probability of the population

Deep Learning 2023-2024 Predictions [5]

## Representativeness

Is the dataset representative of input features  $p^*(oldsymbol{x}^{(i)})$  ?



[Image from https://cms.galenos.com.tr/Uploads/Article\_53618/Diagn%20Interv%20Radiol-28-450-En.pdf]

Deep Learning 2023-2024 Predictions [6]

## Balanced vs. unbalanced

Sometimes, even the minimization of

$$L_{p^*} := \mathbb{E}_{p^*} \left[ \left( \tilde{y}(\boldsymbol{x}^{(i)}) - y^{(i)} \right)^2 \right]$$

might not be enough

When feature distributions are <u>unbalanced</u> a predictor minimizing the <u>expected error</u> will be <u>biased</u> towards over-represented classes



[Image from https://medium.com/@nahmed3536/data-bias-what-all-data-practitioners-should-be-aware-of-115eaeae48c]

Deep Learning 2023-2024 Predictions [7]

# Noisy observations

So far, we assumed that in a dataset  $\,D\,$ 

$$y^{(i)} = f^*(\boldsymbol{x}^{(i)}), \quad \forall i$$

namely, that all annotations are noise-free

What if we have instead

$$y^{(i)} = f^*(\boldsymbol{x}^{(i)}) + \epsilon$$

where  $\epsilon$  is some random noise?

If  $\epsilon \sim \mathcal{N}(0, \sigma^2)$ , namely if noise is gaussian with zero mean (and any variance), we can still use the <u>expected error</u> as a target If this is not the case, our predictions will be <u>biased</u>

Deep Learning 2023-2024 Predictions [8]

## Training Set Validation Set Test Set

Deep Learning 2023-2024 Predictions [9]

# Overfitting

When the training process becomes too specific to the training set

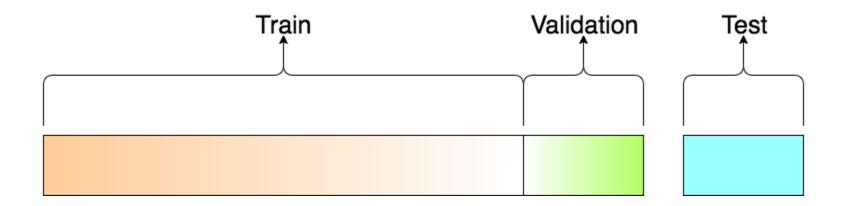
### Training set, validation set, test set

Splitting the dataset

$$D = D_{train} \cup D_{val} \cup D_{test}$$

$$\{(\boldsymbol{x}^{(i)}, y^{(i)})\}_{i=1}^{N} = \{(\boldsymbol{x}^{(j)}, y^{(j)})\}_{j=1}^{N_{train}} \cup \{(\boldsymbol{x}^{(k)}, y^{(k)})\}_{k=1}^{N_{val}} \cup \{(\boldsymbol{x}^{(l)}, y^{(l)})\}_{l=1}^{N_{test}}$$

$$N_{train} \gg N_{val}, N_{test}$$



Deep Learning 2023-2024 Predictions [10]

# Overfitting

When the training process becomes too specific to the training set

### Training set, validation set

Splitting the dataset

$$D = D_{train} \cup D_{val} \cup D_{test}$$

$$\{(\boldsymbol{x}^{(i)}, y^{(i)})\}_{i=1}^{N} = \{(\boldsymbol{x}^{(j)}, y^{(j)})\}_{j=1}^{N_{train}} \cup \{(\boldsymbol{x}^{(k)}, y^{(k)})\}_{k=1}^{N_{val}} \cup \{(\boldsymbol{x}^{(l)}, y^{(l)})\}_{l=1}^{N_{test}}$$

$$N_{train} \gg N_{val}, N_{test}$$

Training is made on  $D_{train}$  only At each epoch when the whole  $D_{train}$ 

when the whole  $D_{train}$  has been processed

the loss function is evaluated on  $D_{\it val}$ 

After some epochs, the performance on  $D_{val}$  might get <u>worse</u>

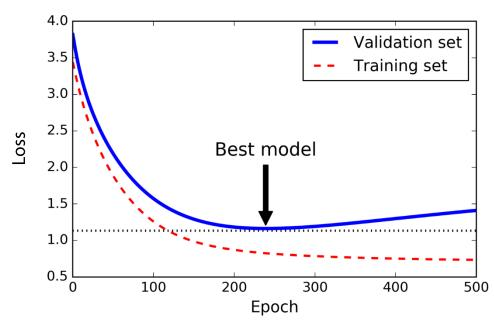


Image from https://www.safaribooksonline.com/library/view/hands-on-machine-learning/9781491962282/ch04.html

Deep Learning 2023-2024 Predictions [11]

## k-Fold Cross-Validation

### One dataset, multiple splits

- 1) Divide the dataset into k splits (i.e. *folds*)
- 2) Use k 1 folds for training and 1 fold for testing
- Unless all combinations have been considered, change combination and go back to 2)

Consider the *average test loss* across all possible combinations

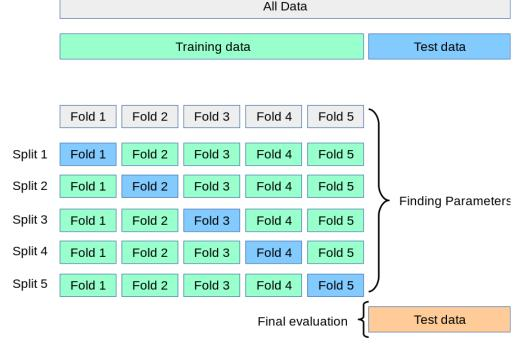


Image from https://www.kdnuggets.com/2020/01/data-validation-machine-learning.html

Deep Learning 2023-2024 Predictions [12]

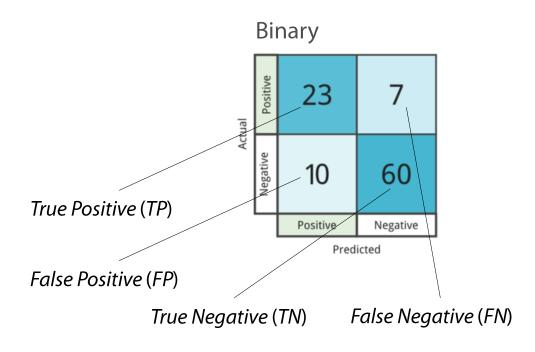
# Evaluating a Classifier

Deep Learning 2023-2024 Predictions [13]

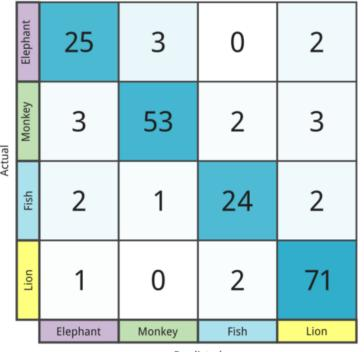
## Classifier: Confusion Matrix

Actual VS. Predicted Classes

Predicted: the class with the highest probability



#### Multi-Class

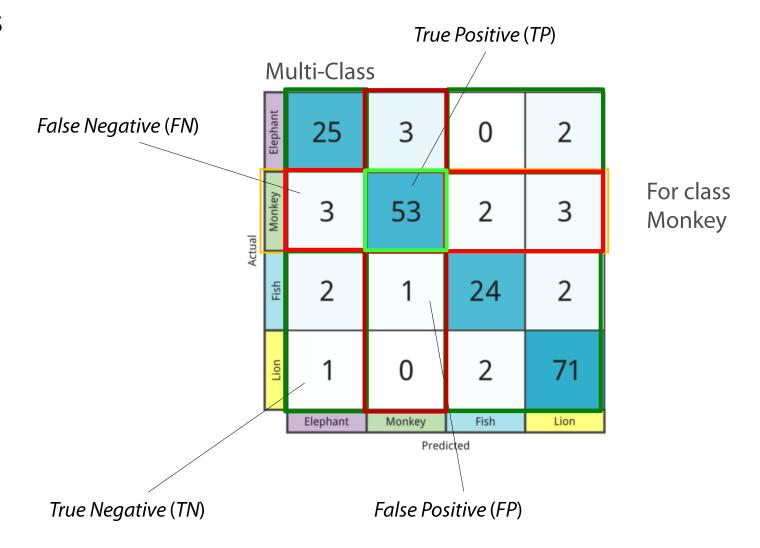


Predicted

Deep Learning 2023-2024 Predictions [14]

## Classifier: Confusion Matrix

Actual VS. Predicted Classes



Deep Learning 2023-2024 Predictions [15]

## Classifier: Metrics

### Accuracy

$$accuracy := \frac{TP + TN}{TP + TN + FP + FN}$$

Recall

$$\operatorname{recall} := \frac{TP}{TP + FN}$$
 also called 'sensitivity'

Precision

$$precision := \frac{TP}{TP + FP}$$

F<sub>1</sub>

$$F_1 := 2 \frac{\text{precision} \cdot \text{recall}}{\text{precision} + \text{recall}} = \frac{2}{\frac{1}{\text{precision}} + \frac{1}{\text{recall}}}$$

typically preferred when when positive and negative cases are highly <u>unbalanced</u>

## Receiver operating characteristic (ROC)

Typically, a classifier produces a <u>probability distribution</u> Where do we put <u>the threshold</u>  $\gamma$ ?

Note that now we are considering

$$p^*(y^{(i)} \mid \tilde{y}(\boldsymbol{x}^{(i)}))$$

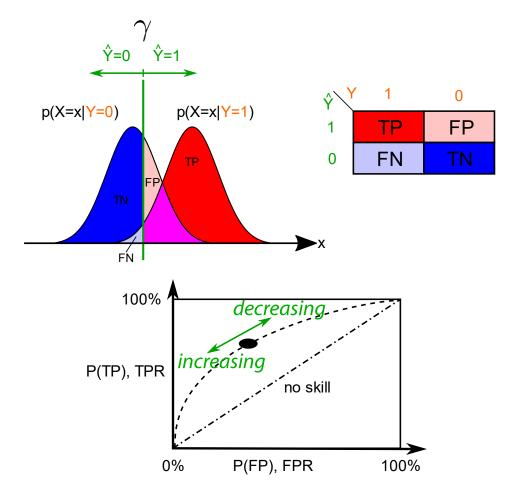
which could be estimated as

same as 'recall'

true positive rate (TPR) := 
$$\frac{TP}{TP + FN}$$

false positive rate (FPR) := 
$$\frac{FP}{FP + TN}$$

these values depend on the threshold  $\gamma$  we choose



[Images from https://en.wikipedia.org/wiki/Receiver\_operating\_characteristic]

## Area under curve (AUC)

A <u>random</u> classifier is right / wrong an equal number of times, regardless of  $\gamma$ 

$$TPR = FPR, \forall \gamma$$

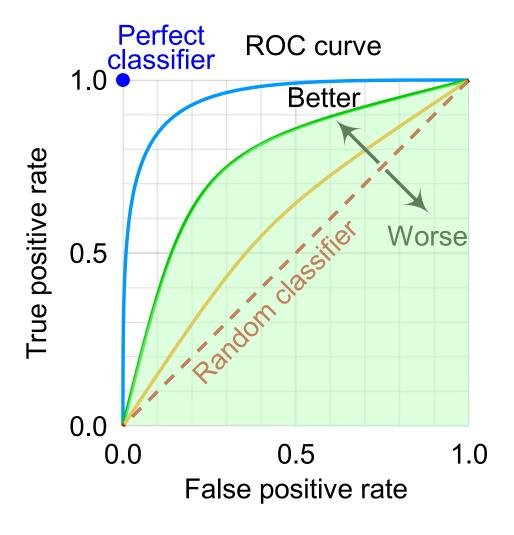
whereas a good classifier should have

$$TPR \geq FPR, \forall \gamma$$

The Area Under Curve of the ROC measures the overall efficiency of a classifier

For a random classifier: AUC = 0.5

For a perfect classifier: AUC = 1.0



[Images from https://en.wikipedia.org/wiki/Receiver\_operating\_characteristic]

Deep Learning 2023-2024 Predictions [18]